



PREMIUM FEATURES. AFFORDABLE PRICE.









MAXIMIZED
INTERIOR
SPACE









UNMATCHED VALUE











ULTIMATE COMFORT









EXTREME STYLE



STANDARDS AND OPTIONS

INTERIOR STANDARD FEATURES

- · 3- Burner Cook Top with Stainless Steel Oven
- Dometic Pedal Flush Toilet
- · Cable & Satellite Prep
- Large Dual Kitchen Sink
- Storage, Storage, Storage!Hard Doors to Bedrooms for
- **Privacy-NOT Curtains**
- Decorative Kitchen Backsplash
- Large Trash Can with Designated Out of the Way Area
- Minimal Carpet, Nearly all Wood **Grain Lino**

EXTERIOR STANDARD FEATURES

- Hyper Lyte Construction Amazingly
- Aluminum Bed Bases, Bunks, & Dinettes
- · Laminated Floor, Rear Walls and Slide
- Ducted 13.5K BTU Air Conditioning

- High Efficiency A/C Cooling System (Larger Duct Work)
- Dometic 6 cu.ft. Refer
 6 Gal. G/E DSI Water Heater
- · 2- 20# LP Bottles
- Exterior Speakers with LED Lighting (2)
- · Extra Large, Aluminum Framed, Pass Thru Storage
- Digital TV Antenna with Booster

OPTIONS

- One Touch Electric AwningFull Extension Ball Bearing **Drawer Guides**
- Stainless Steel Kitchen Package
 Diamond Plate Lower Front Radius
- XL Grab Handle
- · Coach-Net Roadside Assistance
- · Radial Tires Filled with Nitrogen
- Heated and Enclosed Underbelly
- Stabilizer Jacks

- Aerodynamic Fiberglass Front Radius
- · Sink Cover/Cutting Board
- · MP3/DVD/CD/FM with Surround
- Tri-Tone Gel Coat Fiberglass with Upgraded Graphics Package
 • 32" Flat Screen TV
- · Outside Shower
- Outside Kitchen (bumper mounted) grill, fridge, sink with drain, metal countertop)
- · 15K BTU Ducted A/C IPO 13.5K
- Aluminum Wheels
- Spare Tire
- · Skylight Over Tub/Shower
- 50 Amp Service with Wire & Brace for 2nd A/C
- · 2nd 13.5K A/C in Bedroom (Requires 50 Amp)
- Nebraska State Seal

PREFERRED OPTIONS

- Power Tongue Jack
- Power Stabilizer Jacks
- · Colored LED Awning Light
- Touch Screen Remote
- Recessed Stove with Glass Cover
- Decorative Curtain Rods (Living) Room Only)
- Night Shades (Living Room Only)



AVAILABLE ON THE 243BHS, 250BHS, 287QBS AND 315BHK



FLOORPLANS













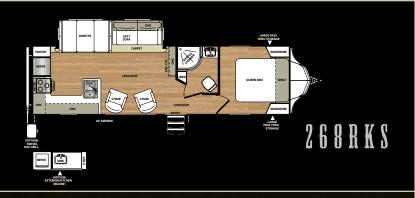




MODEL	21FBS	224RLS	243BHS	248RKS	250BHS	287QBS	315BHK
HITCH WEIGHT	507	567	630	ТВА	611	772	719
AXLE WEIGHT	3926	4281	4398	ТВА	4179	4987	5125
uvw	4471	4886	5066	ТВА	4828	5797	5882
CCC	1833	1833	1833	ТВА	1833	1867	1867
EXTERIOR LENGTH	24' 9"	28' 4"	29' 4"	29' 11"	27' 0"	34' 9"	34' 9"
EXTERIOR HEIGHT	11' 0"	11' 0"	11' 0"	11' 0"	11' 0"	11'0"	11'
FRESH WATER (GAL.)	44	44	44	44	44	44	44
BLACK WATER (GAL.)	30	33	33	30	33	30	30
GREY WATER	62	54	54	62	54	62	62
TIRE SIZE	14"	14"	14"	ТВА	14"	15"	15"
AWNING	14'	18'	18'	ТВА	16'	18'	18'

Please see back cover for more information regarding weights









BEST IN CLASS DESIGNS









RESIDENTIAL FEATURES









ROOM FOR THE ENTIRE FAMILY









RELAX IN YOUR
HOME AWAY
FROM HOME

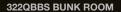






WAST BUNKROOMS







322QBBS BUNK ROOM

FEATURES AND CONSTRUCTION





COLORED LED AWNING LIGHT WITH REMOTE



UNDER COUNTER LED LIGHTING



UNDER BOOTH DINETTE STORAGE



WALK AROUND QUEEN BED AND BEDSPREAD



10.7 CU. FT. WHIRLPOOL RESIDENTIAL REFER w/ 1000 WATT INVERTER



CONSTRUCTION

- A. High gloss, fiberglass painted
- B. Sprayed-on heavy duty stone guard
- C. Tri-tone exterior fiberglass
- D. Electric tongue jack
- E. Dual battery tray
- F. Engineered crowned roof rafters
- G. R-14 insulated ceiling
- H. 13.5 BTU high output air conditioning with insulated ducts
- I. 3/8" roof decking (full walk-on roof)
- J. One piece seamless super flex roof
- K. R-8 laminated vacuum-bonded aluminum framed sidewalls
- L. Light weight powder-coated steel frame
- M. Enclosed underbelly
- N. R-11 insulated aluminum framed laminated floor
- O. Triple entry steps
- P. Laminated rear wall
- Q. Power front/rear stabilizing jacks
- R. Enclosed 20 Lbs. LP tanks

STANDARDS AND OPTIONS

EXTERIOR STANDARD FEATURES

- HYPER LYTE CONSTRUCTION AMAZINGLY LIGHT!!
- · TRI-TONE GEL COAT FIBERGLASS W/ **UPGRADED GRAPHICS PACKAGE**
- LAMINATED FLOOR, REAR WALLS AND **SLIDE ROOMS**
- · AERODYNAMIC PAINTED FIBERGLASS **FRONT CAP**
- DUCTED 13.5 BTU AIR CONDITIONING
- · HIGH EFFICIENCY A/C COOLING SYSTEM (LARGER DUCT WORK)

 CABLE & SATELLITE PREP
- · DIGITAL TV ANTENNA W/ BOOSTER
- · EXTRA LARGE, ALUMINUM FRAMED, PASS THRU STORAGE
- ONE TOUCH ELECTRIC AWNING
- EXTERIOR SPEAKERS (2)
 XL GRAB HANDLE
- COACH-NET ROADSIDE ASSISTANCE
- RADICAL TIRES FILLED W/ NITROGEN
- HEATED AND ENCLOSED UNDERBELLY
- STABILIZER JACKS
- 2- 20# LP BOTTLES

INTERIOR STANDARD FEATURES

- · 3-BURNER COOK TOP W/ STAINLESS STEEL OVEN
- DOMETIC DOUBLE DOOR REFRIGERATOR W/ STAINLESS FRONT
- 6 GAL. G/E DSI WATER HEATER
- DOMETIC PEDAL FLUSH TOILET SOLID SURFACE KITCHEN
- **COUNTERTOPS**
- DELUXE WOOD BOOTH TABLE TOP
- · CATHEDRAL (BARRELED) CEILING
- HARD DOORS TO BEDROOMS FOR PRIVACY (NOT CURTAINS)
- KITCHEN BACKŚPLASH
- · LARGE TRASH CAN W/ DESIGNATED **OUT OF THE WAY AREA**
- · MINIMAL CARPET, NEARLY ALL **WOOD GRAIN LINOLEUM**
- FULL EXTENSION BALL BEARING **DRAWER GUIDES**
- STAINLESS STEEL KITCHEN PACKAGE POT & PAN DRAWERS UNDER
- DINETTE SEATS
- SINK COVER/CUTTING BOARD
- MP3/DVD/CD/FM W/ SURROUND SOUND

OPTIONS

- · 32" FLAT SCREEN TV
- · 10.7 CU. FT. WHIRLPOOL RESIDENTIAL **REFER w/ 1000 WATT INVERTER**
- · OUTSIDE SHOWER
- OUTSIDE KITCHEN (BUMPER MOUNTED GRILL, FRIDGE, SINK W/ DRAIN, METAL COUNTERTOP (N/A 221RBS)
- 15K BTÚ DUCTED A/C IPO 13.5K
- · ALUMINUM WHEELS
- SPARE TIRE
- SKYLIGHT OVER TUB/SHOWER 50 AMP SERVICE W/ WIRE & BRACE FOR 2ND A/C
- 2ND 13.5K IN BEDROOM (REQUIRES 50 AMP)
- JIFFY SÓFA IPO LOWER BUNK (308BHS & 312BHS ONLY)

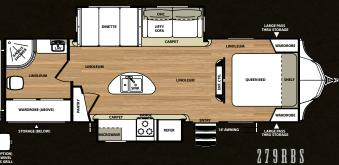
PREFERRED OPTIONS

- · POWER TONGUE JACK
- POWER STABILIZER JACKS
- · COLORED LED AWNING LIGHT
- TOUCH SCREEN REMOTE · RECESSED STOVE WITH GLASS COVER
- · DECORATIVE CURTAIN RODS (LIVING **ROOM ONLY)**
- NIGHT SHADÉS (LIVING ROOM ONLY)

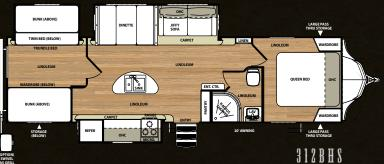


FULL EXTERIOR KITCHEN AVAILABLE ON THE 308BHS AND 312BHS



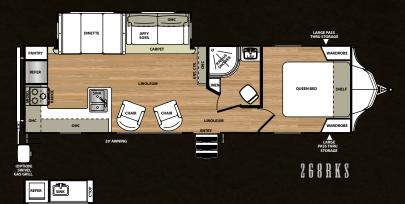








FLOORPLANS













MODEL	221RBS	268RKS	272BHS	279RBS	308BHS	311RLS	312BHS	322QBSS
HITCH WEIGHT	780	906	681	869	786	899	1010	810
AXLE WEIGHT	4557	5596	5919	6021	6510	6128	6966	7256
UVW	5375	6540	6638	6928	7334	7065	8014	8104
CCC	1833	1867	1867	1867	1867	1867	1796	1468
EXTERIOR LENGTH	27' 7"	34' 6"	34' 8"	33' 0"	36' 9"	35' 9"	37' 8"	37' 5"
EXTERIOR HEIGHT	11' 0"	11' 0"	11' 0"	11' 0"	11' 0"	11' 2"	11' 2"	11' 2"
FRESH WATER (GAL.)	44	44	44	44	44	44	44	44
BLACK WATER (GAL.)	30	30	30	30	30	30	30	30
GREY WATER	62	60	62	32	62	62	92	62
TIRE SIZE	14"	15"	15"	15"	15"	15"	15"	15"
AWNING	18'	20'	18'	18'	18'	18'	20'	18'

Please see back cover for more information regarding weights







PRE-DELIVERY INSPECTION FACILITY

20,000 square feet of quality assurance. The bare essentials for a premium product. This state-of-the-art facility gives immediate daily feedback to production for quality assurance in every unit built.

GVWR (Gross Vehicle Weight Rating) - is the maximum permissible weight of the unit when fully loaded. It includes all weights, inclusive of all fluids, cargo, optional equipment and accessories. For safety and product performance do NOT exceed the GVWR.

GAWR (Gross Axle Weight Rating) - is the maximum permissible weight, including cargo, fluids, optional equipment and accessories that can be safely supported by a combination of all axles.

UVW (Unloaded Vehicle Weight)* - is the typical weight of the unit as manufactured at the factory. It includes all weight at the unit's axle(s) and tongue or pin and LP Gas. The UVW does not include cargo, fresh potable water, additional optional equipment or dealer installed accessories.

*Estimated Average based on standard build optional equipment.

CCC (Cargo Carrying Capacity)** - is the amount of weight available for fresh potable water, cargo, additional optional equipment and accessories. CCC is equal to GVWR minus UVW. Available CCC should accommodate fresh potable water (8.3 lbs per gallon). Before filling the fresh water tank, empty the black and gray tanks to provide for more cargo capacity.

** Estimated average based on standard build optional equipment

Each Forest River RV is weighed at the manufacturing facility prior to shipping. A label identifying the unloaded vehicle weight of the actual unit and the cargo carrying capacity is applied to every Forest River RV prior to leaving our facilities.

The load capacity of your unit is designated by weight, not by volume, so you cannot necessarily use all available space when loading your unit.

All information contained in this brochure is believed to be accurate at the time of publication. However, during the model year, it may be necessary to make revisions and Forest River, Inc., reserves the right to make all such changes without notice, including prices, colors, materials, equipment and specifications as well as the addition of new models and the discontinuance of models shown in this brochure. Therefore, please consult with your Forest River dealer and confirm the existence of any materials, design or specifications that are material to your purchase decision.



Forest River, Inc. encourages our customers to purchase their Forest River products from a local dealership whenever possible for the following reasons:

- Forest River, Inc. dealers are independently owned and operated businesses so priority service and scheduling is at their discretion and is often provided to customers that purchased their unit at that dealership.
- Purchasing locally allows customers to establish meaningful relationships with a dealer, enhancing the RV experience through assistance with product questions, user tips or RV regulations for your state or country, and much more!
- 3) Canadian customers must meet requirements to bring an RV purchased out of the country to their home. These requirements may involve additional inspections and certifications, taxes and fees. Your local Canadian Dealer is a professional at meeting these requirements.
- 4) Scheduling timely warranty repairs and adjustments through a local dealership provides far greater flexibility and convenience to you, the customer!

It is the goal of Forest River, Inc. that all of our RV owners fully enjoy the RV experience and that customer satisfaction meets or exceeds their expectations!

24/7 EMERGENCY ROADSIDE ASSISTANCE

For a worry-free
ownership experience
Forest River includes one

Coach-Net

year of Coach-Net RY Technical & Roadside
Assistance with each RY purchase. Whether
new to the RY lifestyle or an experienced RY enthusiast,
Forest River owners have 24/7 access to technical,
operational and emergency road service

coverage throughout the US & Canada. Coach-Net's fast, dependable service is just a phone call away.





Learn More

Scan this barcode using a QR Reader on your smart phone to learn more about Forest River.



VIBE/Forest River Inc. 411 CR 15 Elkhart, IN 46516 (574)-296-2084 www.forestriverinc.com www.forestriveraccessories.com